



Where Home Begins...

2022 Architectural Home Styles Guide







Entry Doors by Design





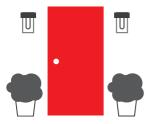
# Make a smart investment.

"An enhanced entry door makes a home look more expensive and custom. It adds character to the home."

> - Homeowner Survey Respondent







# Make a great first impression.

The front door plays a big role in the home's overall appeal - it's nearly impossible to ignore when walking into a home. Make a great first impression, whether it's with friends and family or prospective buyers.



## Fresh look. Increased value.

In a recent survey, real estate agents were shown images of various homes, including some that had been modified with a new Therma-Tru. door, and asked to estimate the value of the home. While results varied, the survey suggests choosing a Therma-Tru door that complements the home's architecture could add up to 7% to the perceived value of a remodeled home.\*



# The door says a lot about a home. Let us help you find inspiration.



Choose a door that brings out the best of your home's style. It starts with a stylish front entry door from Therma-Tru.

The Latest Home	
Design Trends	4-5

## Home Styles

Modern	6–7
Traditional	8–9
Craftsman	10–11
Colonial	12–13
European	14–15
Coastal	16–17
Southwest	18–19
Victorian	20–21

# Other inspired entries for around the house 22-23

Home entry options and considerations 24–27

## Using this Guide

For simplicity, all examples shown are 3'0" x 6'8" single doors. More sizes and configurations are available. As are different surfaces, glass designs and other options. See the Full-Line Catalog or thermatru.com.



Take the Architectural Home Style Quiz and find out your personal style at thermatru.com/style-quiz.









Focuses on clean lines and asymmetrical exteriors. Fuses together industrial concrete, vinyl and glass materials.

- Flat or Shed Rooflines
- Geometric or Angular Shapes
- **Expansive Windows**
- Minimal Decoration

Shed | Mid-Century | Contemporary

Explore styles that pair with Modern architecture within the Classic Craft.
Visionary Collection., Fiber-Classic.,
Smooth-Star. and Pulse. product lines.



NEW Impressions... Integrated Storm & Entry Door System S5725XK / Smooth-Star with Reeded Glass and SDLs













with Geometric Glass



Grain with Zaha Glass



S691XE / Smooth-Star with Satin Etch Glass and SDLs



FC685LXK / Fiber-Classic Oak with Reeded Glass and SDLs



FCM1652 / Fiber-Classic Mahogany with Axis Glass



CCW903 / Classic Craft Walnut Grain with Grooves



FC4XN / Pulse Echo Oak with Granite Glass



CCW1000 / Classic Craft Walnut Grain



S2000XC / Smooth-Star with Chord Glass



CCA1150 / Classic Craft Fir Grain



S5705 / Smooth-Star with Low-E Glass and SDLs



FCM1LXK / Pulse Línea Mahogany with Reeded Glass



S8RXR / Pulse Echo Smooth with Chord Glass

Fiber-Classic. & Smooth-Star.



S2XG / Pulse Ari Smooth with Geometric Glass



S1100 / Smooth-Star

## **Decorative and Privacy & Textured Glass**

Classic Craft.



\$

Reeded



Geometric













Satin Etch Geometric

7



Combines practicality with classic looks in almost any form. Represents elements from a variety of styles.

- Steep-Pitched Rooflines
- Multi-Pane Windows
- Modest Porches
- Simple Columns

New American | Farmhouse | Hill Country

Find entry doors that pair with Traditional architecture within the Classic Craft.

Artíssa Collection, Classic Craft. Founders
Collection, Fiber-Classic, and Smooth-Star.

product lines.



NEW Impressions... Integrated Storm & Entry Door System S2101 / Smooth-Star with Clear Glass and GBGs













CCM209 / Classic Craft Mahogany Grain with Arcadia Glass



CC107 / Classic Craft Oak Grain with Provincial Glass



CCM2802 / Classic Craft Mahogany Grain with Lucerna Glass



FC164 / Fiber-Classic Oak with Blackstone Glass



CCA230XN / Classic Craft Fir Grain with Granite Glass and SDLs



CCA4905 / Classic Craft Fir Grain with Door Divider Bars



S916 / Smooth-Star with Crystalline Glass



CCA1166 / Classic Craft Fir Grain with Door Divider Bars



FCM4816 / Fiber-Classic Mahogany with Low-E Glass and SDLs



S2104 / Smooth-Star with Low-E Glass and SDLs



S4814 / Smooth-Star with Low-E Glass and SDLs



S5705 / Smooth-Star with Low-E Glass and SDLs



S454 / Smooth-Star with Concorde Glass



S2103 / Smooth-Star with GBGs



S120 / Smooth-Star

## Classic Craft.

\$



Arcadia



Provincial

Cambridge

Lucerna

Fiber-Classic. & Smooth-Star.



Blackstone











Pembridge Kensington

9



Exemplifies the craft of building by hand. Emphasized by the use of natural wood, stone and brick materials.

- Low-Pitched, Gabled Roofs
- Decorative Brackets
- Wide Front Porches
- Tapered or Square Columns

Prairie | Bungalow | Four Square

Find authentic Craftsman entry doors within the Classic Craft<sub>\*</sub> Artíssa Collection<sub>\*\*</sub>, Fiber-Classic<sub>\*</sub> and Smooth-Star<sub>\*</sub> product lines.



NEW Impressions... Integrated Storm & Entry Door System S6240 / Smooth-Star with Saratoga Glass















\$



Grain with Homeward Glass



Grain with Arborwatch Glass



CCA2350 / Classic Craft Fir Grain with Clear Glass and SDLs



S91 / Smooth-Star with Sedona Glass



FCM6240 / Fiber-Classic Mahogany with Saratoga Glass



CCA260 / Classic Craft Fir Grain with Low-E Glass and SDLs



FCM900 / Fiber-Classic Mahogany with Maple Park Glass



CCV911 / Classic Craft Canvas with Homeward Glass



FCM4814XJ / Fiber-Classic Mahogany with Chinchilla Glass



FCM609 / Fiber-Classic Mahogany with Maple Park Glass



S2650 / Smooth-Star with Sedona Glass



S6029 / Smooth-Star with Saratoga Glass



S4816 / Smooth-Star with Low-E Glass and SDLs



S606 / Smooth-Star with Low-E Glass and SDLs



S2103 / Smooth-Star with Low-E Glass and SDLs

## **Decorative Glass**

## Classic Craft.

\$



Homeward Arborwatch



Sedona



Fiber-Classic. & Smooth-Star.



Maple Park



Preserves the classic style of homes from America's history. Known for its refined design and symmetry.

- Attic Dormers
- Multi-Pane Windows
- Balanced Windows & Shutters
- Entry with Columns

Georgian | Dutch Colonial | Federal

Discover classic entry doors that complement Colonial homes within the Classic Craft. Founders Collection., Fiber-Classic, and Smooth-Star. product lines.



NEW Impressions. Integrated Storm & Entry Door System CCM612 / Classic Craft Mahogany Grain with Lucerna Glass













CC107 / Classic Craft Oak Grain with Provincial Glass



with Satin Etch Glass and SDLs



Grain with Lucerna Glass



CC96 / Classic Craft Oak Grain with Cambridge Glass



FC770 / Fiber-Classic Oak with Blackstone Glass



S2250 / Smooth-Star with Clear Glass and SDLs



FCM45 / Fiber-Classic Mahogany with Crystalline Glass



FCM148 / Fiber-Classic Mahogany with Kensington Glass



FCM912 / Fiber-Classic Mahogany with Concorde Glass



S6091 / Smooth-Star with Wellesley Glass



CC60 / Classic Craft Oak Grain



S6560 / Smooth-Star with Pembridge Glass



FCM735 / Fiber-Classic Mahogany with Concorde



FCM60 / Fiber-Classic Mahogany



S255 / Smooth-Star with Clear Glass and FXGs

Classic Craft.

\$



Provincial



Longford



Cambridge



Lucerna

## Fiber-Classic. & Smooth-Star.



Blackstone


Crystalline



Concorde

Pembridge Kensington

13



Inspired by the provincial style of countryside estates. Features rich details on brick, stone and stucco exteriors.

- Multi-Peaked Rooflines
- Shingles or Clay Roof Tiles
- Romantic Decoration
- Arched Windows & Entryways

Tudor | French Country | Tuscan Villa

Find styles that pair with European architecture within the Classic Craft. Founders Collection, Fiber-Classic and Smooth-Star. product lines.



NEW Impressions... Integrated Storm & Entry Door System CCM822 / Classic Craft Mahogany Grain with Lucerna Glass















CC109 / Classic Craft Oak Grain with Arcadia Glass



CCR1528 / Classic Craft Mahogany Grain with Borrassa Glass



CCV05028 / Classic Craft Canvas with Provincial Glass



CCM306CAL / CCM306CAR Classic Craft Mahogany Grain with Low-E Glass and SDLs



CCM302 / Classic Craft Mahogany Grain with Lucerna Glass



CCA1166 / Classic Craft Fir Grain with Door Divider Bars



FC529 / Fiber-Classic Oak with Riserva Glass



S6009 / Smooth-Star with Salinas Glass



CCM 2812 / Classic Craft Mahogany Grain with Clear Glass



CCR100 / Classic Craft Mahogany Grain



CCR200 / Classic Craft Mahogany Grain



FC1205 / Fiber-Classic Oak with Clear Glass and SDLs



S2104 / Smooth-Star with Clear Glass and SDLs



S200 / Smooth-Star

## Classic Craft.

\$



Arcadia



Augustine



Borrassa



Provincial



Salinas



Fiber-Classic. & Smooth-Star.



Riserva





Mixes traditional details and clean lines for casual elegance. Blends indoor and outdoor living with great views.

- Multi-Peaked, Gabled Roofs
- Impressive Windows
- Many Patio Doors
- Entry with Columns

Low Country | Cottage | Key West

Find entry doors to complement Coastal architecture within the Classic Craft. Artíssa Collection, Classic Craft. Founders Collection, Fiber-Classic. and Smooth-Star. product lines.



NEW Impressions. Integrated Storm & Entry Door System CCM2806 / Classic Craft Mahogany Grain with Clear Glass and SDLs











CCV1423 / Classic Craft Canvas with Arborwatch Glass



Grain with Homeward Glass



with Satin Etch Glass and SDL



S6002 / Smooth-Star with Blackstone Glass



CCA230 / Classic Craft Fir Grain with Low-E Glass and SDLs



FCM905 / Fiber-Classic Mahogany with Saratoga Glass



S6103 / Smooth-Star with Maple Park Glass



S2104XC / Smooth-Star with Chord Glass and SDLs



FCM4816 / Fiber-Classic Mahogany with Clear Glass and SDLs



S5425 / Smooth-Star with Internal Blinds



CCV220 / Classic Craft Canvas



S1205 / Smooth-Star with Clear Glass and SDLs



S1350 / Smooth-Star with Clear Glass and SDLs



S601 / Smooth-Star with Clear Glass



S6063 / Smooth-Star with Clear Glass and GBGs

Classic Craft.

\$



Homeward



Arborwatch



Borrassa



Blackstone



Fiber-Classic. & Smooth-Star.

Maple Park

Saratoga



Riserva



Pembridge



Includes breezy spaces practical for warm climates. Feels exotic with stucco exteriors and stone accents.

- Low-Pitched Rooflines
- Terracotta Roof Tiles
- Arch Motifs & Mahogany Grain Details
- Taller, Wider Doors

Mediterranean | Spanish Colonial | Mission

Explore entry doors for Southwest architecture within the Classic Craft. Artíssa Collection, Classic Craft. Founders Collection, Fiber-Classic. and Smooth-Star. product lines.



NEW Impressions... Integrated Storm & Entry Door System FCM131 / Fiber-Classic Mahogany with Sedona Glass















CCR30027 / Classic Craft Mahogany Grain with Augustine Glass



CC1418 / Classic Craft Oak Grain with Arborwatch Glass



CCR20537 / Classic Craft Mahogany Grain with Augustine Glass



CCV1519 / Classic Craft Canvas with Borrassa Glass



CCV1415 / Classic Craft Canvas with Arborwatch Glass



FCM113 / Fiber-Classic Mahogany with Salinas Glass



FCM574 / Fiber-Classic Mahogany with Riserva Glass



S91 / Smooth-Star with Sedona Glass



S6051 / Smooth-Star with Salinas Glass



CCR200 / Classic Craft Mahogany Grain



CCR205 / Classic Craft Mahogany Grain



CCM701/ Classic Craft Mahogany Grain



CCV220 / Classic Craft Canvas



S6012 / Smooth-Star with Salinas Glass



FCM220 / Fiber-Classic Mahogany

Classic Craft

\$



Augustine



Arborwatch

Borrassa

Sedona

Salinas

Fiber-Classic. & Smooth-Star.

Saratoga







Riserva Pembridge



Reflects the style of this grand period with elaborate detail. Marked by its asymmetry and textured exteriors.

- Towers & Turrets
- Steep, Multi-Faceted Rooflines
- Bay Windows & Porches
- Ornate Trim

Queen Anne | Romanesque | Gothic Revival

Explore entry doors that complement Victorian architecture within the Classic Crafta Founders Collection Fiber-Classic and Smooth-Stara product lines.



NEW Impressions... Integrated Storm & Entry Door System FCM914 / Fiber-Classic Mahogany with Concorde Glass













CCM209 / Classic Craft Mahogany Grain with Arcadia Glass



CCM303LXC / CCM303RXC Classic Craft Mahogany Grain with Chord Glass and SDLs



CC97 / Classic Craft Oak Grain with Provincial Glass



CCM10022 / Classic Craft Mahogany Grain with Lucerna Glass



CCV05023 / Classic Craft Canvas with Longford Glass



CC76 / Classic Craft Oak Grain with Cambridge Glass



FCM761 / Fiber-Classic Mahogany with Avonlea Glass



S155 / Smooth-Star with Wellesley Glass



CCR200A / Classic Craft Mahogany Grain



S163 / Smooth-Star with Kensington Glass



S6082 / Smooth-Star with Wellesley Glass



S994 / Smooth-Star with Frosted Images Glass



FC31 / Fiber-Classic Oak



S755 / Smooth-Star

## Classic Craft

\$



Arcadia



Provincial



Cambridge



Avonlea



Wellseley

Fiber-Classic. & Smooth-Star.

Concorde



Frosted Images

21









































































# European

































Southwest















Victorian















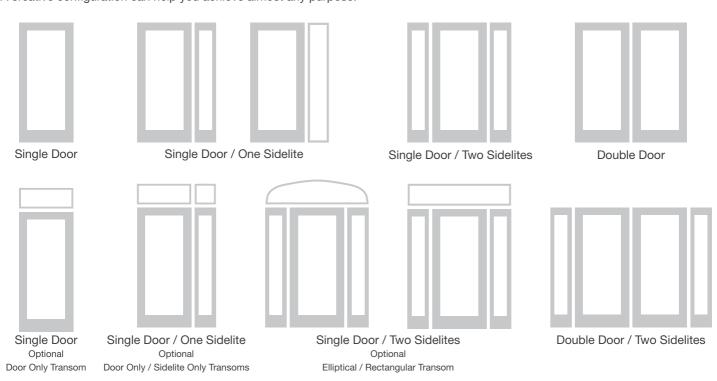
### Key

- NEW Retractable Screen
- NEW Impressions... Integrated Storm & Entry Door System

# Design your entryway and make it your style.

# Configuration

Create a focal point. Let in more light. Fill a unique opening. A creative configuration can help you achieve almost any purpose.



## Size

Take advantage of high ceilings and open floor plans. Or make the most of small spaces. Find select entry doors in 2'0" to 3'6" widths and 6'6" to 8'0" heights.

	Widths	Heights
Classic Craft.	2'8"-3'6"	6'8" 7'0" 8'0"
Fiber-Classic.	2'0"-3'0"	6'6" 6'8" 7'0" 8'0"
Smooth-Star <sub>®</sub>	2'0"-3'6"	6'6" 6'8" 7'0" 8'0"
Pulse。	2'6"-3'6"	6'8" 8'0"







3'0" x 6'8"

3'0" x 8'0"

3'6" x 8'0"

# Surface

Stain it. Paint it. Color and texture add character to a home. Create the look you want with realistic wood grains or smooth, paintable surfaces in our fiberglass door collections.

## Classic Craft. Grains













Fiber-Classic, Collections







Pulse<sub>®</sub>





Note: Many smooth fiberglass door styles are also available in comparable steel door styles. See your Therma-Tru seller or visit thermatru.com for details on limited warranties and exclusions, and ENERGY STAR qualified products.



# Design

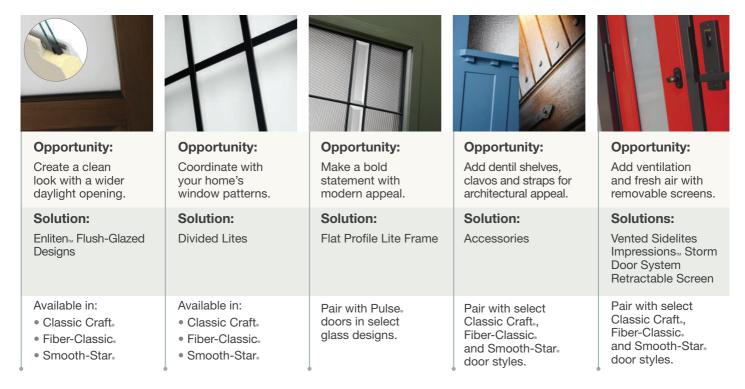
Select an opaque door, or add decorative, privacy and textured, or clear glass. A wide variety of glass textures, shapes and caming options lets you add stylish detail to your door while balancing the amount of privacy and natural light you prefer. For an added dose of fresh air and natural light, choose a retractable screen or storm door.



## **Options**


You have opportunities. We have solutions.

These are just a few options to help you meet specific needs and add value to home projects.





Express your unique style while complementing your home's overall look for an entryway you'll be proud of for years to come. PrismaGuard, premium stain and paint features a nature-inspired palette of colors. Handcrafted and professionally applied in a controlled environment, low-maintenance PrismaGuard finish preserves your door's lasting beauty and protects against normal wear and tear, saving you time and money. And it's backed by a 10-year limited finish warranty for your peace of mind.



<sup>\*</sup>Patent pending.

# **NEW** Impressions... Integrated Storm & Entry Door System

The Impressions integrated storm and entry door system\* is the first of its kind, with the storm door integrated flush into the brickmould portion of the door frame, creating a purposeful, cohesive unit that provides a seamless look.



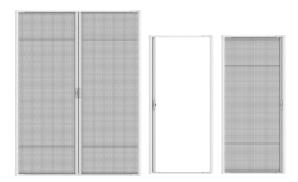






## **NEW** Retractable Screen Doors

Discover a retractable screen solution with a discreet, hidden design - providing a seamless transition from indoors to outdoors. The Therma-Tru retractable screen door allows fresh air and natural light inside while keeping debris and insects out.



# **Built for Safety** & Security

Protect your home and everything in it, from family and pets to valuables and keepsakes. Therma-Tru. products are designed for durability and enhanced security with pieces and parts engineered as a complete system.



Scan to see our products put to the test.



# THERMA



## Engineered to work together.

A Therma-Tru door with genuine Therma-Tru components is more than a beautiful door it's a complete door system. Therma-Tru manufactures or specifies every aspect - from the glass to the hinges - all engineered with craftsman precision for durability and reliability through the years.

Learn more about our system components at thermatru.com/system-components.

## Warranty



RANSFERABLE Classic Craft



We can stand behind more parts and for longer than other door companies because we make or specify everything that goes into our door systems. A Therma-Tru fiberglass door system is backed by the industry's most comprehensive lifetime limited warranty.

## **Energy Efficiency**



More than 80% of Therma-Tru doors and glass options - thousands of choices - are ENERGY STAR® qualified.

## Quality

Go ahead and slam the door. We did – over and over - to make sure our doors, glass and components live up to your toughest expectations.

Learn more about our quality testing at thermatru.com/performancedata.



## **Design Your Door**

Homeowners can research and design a door with their own personal touch – all from the convenience of home. To get started, visit thermatru.com/design-your-door.





thermatru.com/inspiration 1-800-THERMA-TRU (843-7628) 1750 Indian Wood Circle Maumee, OH 43537













©2022 Therma-Tru Corp. All rights reserved. THERMA-TRU and the Therma-Tru Logo are trademarks of Therma-Tru Corp. Registered trademarks are registered in the U.S. and may be registered internationally. Therma-Tru Corp. is an operating company of Fortune Brands Home & Security, Inc. The Best Buy Seal and other licensed materials are registered certification marks and trademarks of Consumers Digest Communications, LLC, used under license. For award information, visit ConsumersDigest.com. ENERGY STAR is a government program that helps consumers protect the environment through superior energy efficiency and is a registered trademark of the U.S. Department of Energy and the U.S. Environmental Protection Agency.